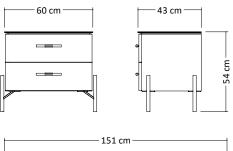
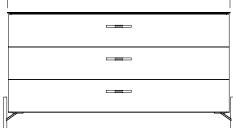
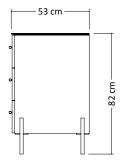


Bedroom Mod. **SILVIA**

NIGHTSTAND, DRESSER










Тор	 10mm thick, CDF High density wood fibreboard covered with low-pressure laminate (LPL) Gold Marble matt color finish Inner top: 28mm thick, engineered wood panel covered with low-pressure laminate (LPL) Anthracite color finish. 1mm thick, ABS edges
Bottom	22mm thick, engineered wood panel covered with low-pressure laminate (LPL) Rope color finish. 1mm thick, ABS edges
Side panels	18mm thick, engineered wood panel covered with low-pressure laminate (LPL) Rope color finish, high gloss acrylic lacquer. 1mm thick, ABS edges
Back panel	18mm thick, engineered wood panel covered with low-pressure laminate (LPL) Rope color finish. 1mm thick, ABS edges
Drawers	 Front: 18mm thick, engineered wood panel covered with low-pressure laminate (LPL) Rope color finish, high gloss acrylic lacquer. 1mm thick, ABS edges Inside: 12mm thick, engineered wood panel covered with low-pressure laminate (LPL) Textured finish. Folding system Bottom: 4mm thick, double-sided laminated MDF Metal sliding guides with soft motion and closing system
Handles	Iron, Anthracite matt color finish
Feet	Iron, Anthracite matt color finish. H. 140mm

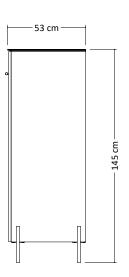
- Please use a damp cloth and mild liquid detergent.
- Do not use abrasive sponges that can flatten. the surfaces. Please use a soft cloth.
- Do not use powder detergent or abrasive products, bleach or highly chlorinated substances, acids and strong bases.




Bedroom Mod. **SILVIA**

STORAGE UNIT







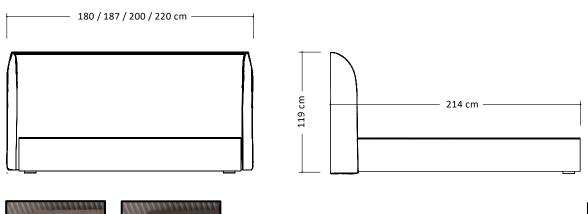
Тор	 10mm thick, CDF High density wood fibreboard covered with low-pressure laminate (LPL) Gold Marble matt color finish Inner top: 28mm thick, engineered wood panel covered with low-pressure laminate (LPL) Anthracite color finish. 1mm thick, ABS edges
Bottom	22mm thick, engineered wood panel covered with low-pressure laminate (LPL) Rope color finish. 1mm thick, ABS edges
Side panels	18mm thick, engineered wood panel covered with low-pressure laminate (LPL) Rope color finish, high gloss acrylic lacquer. 1mm thick, ABS edges
Back panel	18mm thick, engineered wood panel covered with low-pressure laminate (LPL) Rope color finish. 1mm thick, ABS edges
Wooden Shelves	18mm thick, engineered wood panel covered with low-pressure laminate (LPL) Rope color finish. 1mm thick, ABS edges
Doors	18mm thick, engineered wood panel covered with low-pressure laminate (LPL) Rope color finish, high gloss acrylic lacquer. 1mm thick, ABS edges
Handles	Iron, Anthracite matt color finish
Feet	Iron, Anthracite matt color finish. H. 140mm

- Please use a damp cloth and mild liquid detergent.
- Do not use abrasive sponges that can flatten. the surfaces. Please use a soft cloth.
- Do not use powder detergent or abrasive products, bleach or highly chlorinated substances, acids and strong bases.



Bedroom Mod. **SILVIA**

BED QS/160/180/KS









Sand

Moka


Siderails / Footboard	28mm thick, engineered wood panel covered with low-pressure laminate (LPL) Rope color finish, high gloss acrylic lacquer. 1mm thick, ABS edges
Upholstery headboard	Fire resistant fabric (100% PL). Color reference: Norris 03 (Sand) and Norris 05 (Moka)
Feet	Fiberglass ABS. Anthracite color finish. H. 50mm

- Please use a damp cloth and mild liquid detergent.
- Do not use abrasive sponges that can flatten. the surfaces. Please use a soft cloth.
- Do not use powder detergent or abrasive products, bleach or highly chlorinated substances, acids and strong bases.



Bedroom Mod. **SILVIA**

MIRROR

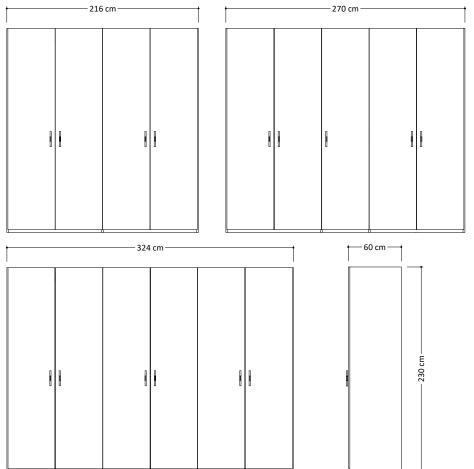



- · Please use a damp cloth and mild liquid detergent.
- Do not use abrasive sponges that can flatten. the surfaces. Please use a soft cloth.
- Do not use powder detergent or abrasive products, bleach or highly chlorinated substances, acids and strong bases.



Bedroom Mod. **SILVIA**

WARDROBES



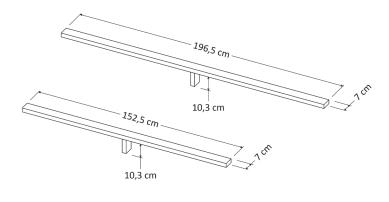


Тор	22mm thick, engineered wood panel covered with low-pressure laminate (LPL) Rope color finish. 1mm thick, ABS edges
Bottom	22mm thick, engineered wood panel covered with low-pressure laminate (LPL) Rope color finish. 1mm thick, ABS edges
Sides Panels	22mm thick, engineered wood panel covered with low-pressure laminate (LPL) Rope color finish, high gloss acrylic lacquer. 1mm thick, ABS edges
Divisions	22mm thick, engineered wood panel covered with low-pressure laminate (LPL) Rope color finish. 1mm thick, ABS edges
Shelves	28mm thick, engineered wood panel covered with low-pressure laminate (LPL) Rope color finish. 1mm thick, ABS edges
Doors	18mm thick, engineered wood panel covered with low-pressure laminate (LPL) Rope color finish, high gloss acrylic lacquer. 1mm thick, ABS edges
Mirror for doors	3mm thick
Back Panel	4mm thick, double-sided laminated MDF
Handles	Iron, Anthracite matt color finish
Hinges	Metal, soft closing mechanism. Metal screw covers
Feet	Hi-Tech hidden feet, adjustable from inside of the wardrobe



Bedroom Mod. **SILVIA**

BED CROSSBARS (Optional)





Material

30mm thick, raw spruce wood



Bedroom Mod. **SILVIA**

Our furniture is made in compliance with the following regulations:

<u>UNI EN 14749</u>

The standard specifies the safety requirements and test methods for the structures of all types of domestic, kitchen and bathroom storage furniture and their components.

ASTM F2057-19

Standard Safety Specification for Clothing Storage Units

This safety specification is intended to reduce injuries and deaths of children from hazards associated with tip over of clothing storage units, it covers chests, drawer chests, chests of drawers, dressers, and bureaus only. The procedures for stability testing of the drawer are presented in details. During the test, the unit shall not tip over or be supported only by an opened drawer, opened door, or opened or unopened flap.

WARNING			
	 Children have died from furniture tip over. To reduce the risk of furniture tip over: ALWAYS install tip over restraint provided. NEVER put a TV on this product. NEVER allow children to stand, climb or 		
	 hang on drawers, doors, or shelves. NEVER open more than one drawer at a time. Place heaviest items in the lowest drawers. This is a permanent label. Do not remove! 		